WAC 296-54-99002 Appendix 1—Signals.




Figure 39: Standard Hand Signals

WAC 296-54-99002




Figure 40: Standard Hand Signals




Figure 41: Standard Hand Signals



Figure 42: Standard Signals for Loading Logs

HIGH LEAD LOGGING WHISTLE SIGNALS - Means longer spacing between signals.

1 short	Stop all lines.
3 short-3 short	Ahead slow on mainline.
3 short	Ahead on mainline.
2 short	Ahead on haulback.
2 short-2 short	Ahead slow on haulback.
3 short-1 short	Ahead on strawline.
3 short-1 short-3 short	Ahead slow on strawline.
4 short or more	Slack mainline.
2 short-4 short	Slack haulback.
3 short-1 short-4 short	Slack strawline.
3 short-2 short	Standing tight line.
1 short-1 short	Tight line while lines are running, or break if running tight.
3 short	When rigging is in: Strawline back on haulback.
3 short / plus "X" number of shorts	When rigging is in: Indicates number of sections of strawline back on rigging.
3 short-1 short-2 short	Strawline back on rigging.

HIGH LEAD LOGGING WHISTLE SIGNALS - Means longer spacing between signals.

1 short When rigging is in: Chaser

inspect and repair rigging.

2 short When rigging is in: No

chokers back.

2 short-1 short / plus "X"

number of shorts

Number of chokers back.

2 short-4 short When rigging is in: Slack

haulback-hold all lines until 2 short blown.

3 medium Hooker.

3 medium-4 short Hooker and that crew.

5 long Climber. 4 long Foreman.

1 long-1 short Start or stop work.
7 long-2 short Person injured, call transportation and

stretcher.

1 long-1 short repeated Fire.

Grabinski system

2 short-1 short Slack mainline and

haulback together.

2 long Take off or put on rider

block.

SKIDDER WHISTLE SIGNALS - Means longer spacing between signals.

1 short Stops moving carriage-

stops or goes ahead on slack puller, as case may be, if carriage is stopped.

2 short Go ahead on skidding line

holding carriage.

1 short-2 short Pick up skidding line,

easy.

2 short-1 short Shake up carriage to clear

choker.

2 short-2 short Ahead on receding line.
3 short Ahead on carriage, holding

at present level, using

interlock.

3 short-3 short Ahead easy on skidding

line.

2 short-2 short Slack skyline, cable down. 2 short-2 short-1 Pick up skyline, cable up.

short

2 short-2 short-4 short
2 short-4 short
Slack receding line.
2 short-4 short
Slack skidding line.
Tighten all lines.
1 short-4 short
Slack off slack puller.
Pick up slack puller when

slack.

SKIDDER WHISTLE SIGNALS - Means longer spacing between signals.

 $2 \; short\text{-}2 \; short \, / \; plus \; "X"$

number of shorts

When carriage is in: Number of chokers

wanted.

2 short-2 short-1 long

1 short

Bull choker.
When carriage is in:

Inspect butt rigging.

2 short-4 short / 1 short For each additional ten

feet of tong line. Number of coils of

1 long / plus "X" number

of shorts
5 medium

5 medium-4 short

strawline wanted.

Tail or second rigger.

Tail or second rigger and

that crew.

2 medium Skidder head rigger.
3 medium-4 short Hooker and that crew.
2 long Ahead on transfer.
2 long-4 short Slack transfer.

1 short-3 short Ahead on carriage with

slack puller line.

1 long Ahead on strawline.
1 long-4 short Slack strawline.

1 long-3 short Ahead easy on strawline.

5 long Climber. 4 long Foreman.

1 long-1 short Start or stop work.
7 long-2 short Person injured, call

transportation and

stretcher.

1 long-1 short repeated Fire.

SLACKLINE WHISTLE SIGNALS - Means longer spacing between signals.

2 short-2 short-1

short

First cable up when road has been changed and tail

hold made fast. Drop skyline.

2 short-2 short

1 short Stop any moving line.
1 long When logging, slack

skyline.

2 short Ahead on skyline.
1 long-2 short Ahead easy on skyline.
3 short Ahead on skidding line,

holding haulback.

3 short-3 short Ahead easy on skidding

line with slack haulback.

4 short Slack skidding line.

2 short-2 short / 2 short-2

short

Ahead easy on haulback with slack skidding line.

2 short-2 short Ahead on haulback.

2 short-2 short-4 short Slack haulback.

2 short / 3 short Pick up skyline and skid.

SLACKLINE WHISTLE SIGNALS - Means longer spacing between signals.

2 short / 2 short-2 short Pick up skyline and skin.

3 short-1 short When carriage is in:

Strawline back on

haulback.

3 short-1 short-2 short When carriage is in:

Strawline back on

carriage.

3 short-1 short When strawline is out:

Ahead on strawline.

3 short-2 short Tight line.

3 short-1 short-4 short Slack strawline.

3 short-1 short-3 short Pull easy on strawline.

2 long Ahead on transfer.

2 long-4 short Slack transfer.

2 long-2 short-2 short When carriage is in:

Transfer back on carriage.

1 long / plus "X" number

of shorts

When carriage is in: Number of coils.

2 short-2 short-1 short /

plus "X" number

When carriage is in: Number of chokers.

of shorts

1 short When carriage is in:

Inspect rigging, repair and

send back.

2 short-2 short-4 short When carriage is in: Slack

haulback and hold all lines until 1 short is blown-then

send back.

3 short-3 short When carriage is in: Send

back powder.

5 medium Tail rigger.

5 medium-4 short Tail rigger and that crew.

3 medium Head hooker.

3 medium-4 short Second hooker and that

crew.

5 long Climber. 4 long Foreman.

1 long-1 short Start or stop work.
7 long-2 short Person injured, call

transportation and

stretcher.

1 long-1 short repeated Fire.

RUNNING SKYLINE WHISTLE SIGNALS - Means longer spacing between signals.

1 short Stop all moving lines.
2 short Skin carriage back.
2 short-1 short Slack haulback.
2 short-2 short Skin carriage easy.
2 short-3 short Standing tight line.
1 short-2 short Ahead on drop line.
4 short Slack drop line.

RUNNING SKYLINE WHISTLE SIGNALS - Means longer spacing between signals.

1 short-4 short Slack both mainlines.

1 short-1 short Stop drop line going up and move carriage

forward.

3 short Move carriage forward.
3 short-3 short Move carriage forward

easy.

3 short-1 short When strawline is out:

Ahead on strawline.

3 short-1 short-4 short Slack strawline.
3 short When carriage is in:

Strawline.

3 short-X short When carriage is in:

Number sections.

3 short-1 short-2 short When carriage is in:

Strawline back on

carriage.

2 short-X short When carriage is in:

Number of chokers.

4 short When carriage is in:

Inspect rigging, repair and

send back.

1 short When carriage is in: Hold

all lines until 2 shorts, then

send back.

3 medium Head hooker.

3 medium-4 short Hooker and that crew.

4 long Foreman.

1 long-1 short Start or stop work.
7 long-2 short Person injured; call transportation and

stretcher.

1 long-1 short (repeated) Fire.

3 short-1 long Acknowledged by

engineer to signify hazardous turn.

TENSION SYSTEM SIGNALS

4 Release tension.

1 short Stop carriage and start

unspooling tong line.

1 short Stop tong line.

1 short Resume unspooling tong

line.

1 short Will stop any moving line

or slack tong line when carriage is stopped.

2 short-2 short Go into interlock and go

back.

2 short-4 short Slack haulback and let

carriage down.

After turn is set 2 short Go ahead on tong line.

TENSION SYSTEM SIGNALS

2 short-3 short Go ahead easy on tong

line.

3 short Go into interlock and take

carriage to landing.

3 short-3 short Ahead on carriage easy. 1 short-2 short Increase tension on tong

line when carriage is going

in.

short-1 short Decrease tension on tong

line when carriage is going

in.

[Statutory Authority: RCW 49.17.010, [49.17].040 and [49.17].050. WSR 99-17-117, § 296-54-99002, filed 8/18/99, effective 12/1/99; Order 72-14, Figure 2 (codified as WAC 296-54-99002), filed 7/31/72, effective 9/1/72.]